Leica DISTO[™] with Bluetooth Smart usage on Android 4.3 or higher

V 1.1 Ap

April 2014





Content

- Leica DISTO[™] devices
- Bluetooth compatibility
- Leica DISTOTM Bluetooth Smart
- Leica DISTO[™] sketch for Android



The Leica DISTO[™] devices with Bluetooth®





Overview DISTO[™] compatibility

		Windows 7 💦	Windows 8.1	Windows Mobile 6.5	Android 2.3.3	Android 4.3 🏟	ios IOS
Leica DISTO™ D110 Bluetooth® 4.0		•	Leica DISTO™ transfer	•	•	Leica DISTO™ transfer BLE Leica DISTO™ sketch Georgie play	Leica DISTO™ sketch Available on the App Store
Leica DISTO™ D3a BT Bluetooth® 2.1		Leica DISTO™ transfer	Leica DISTO™ transfer	Leica DISTO™ transfer PPC www.disto.com	Leica DISTO™ transfer Leica DISTO™ sketch €corgle play	Leica DISTO™ transfer Leica DISTO™ sketch Coogle play	-
Leica DISTO™ D8 Bluetooth® 2.1		Leica DISTO™ transfer	Leica DISTO™ transfer	Leica DISTO™ transfer PPC www.disto.com	Leica DISTO™ transfer Leica DISTO™ sketch € Coogle play	Leica DISTO™ transfer Leica DISTO™ sketch €€1170N Coogle play	-
Leica DISTO™ D510 Bluetooth® 4.0		•	Leica DISTO™ transfer	-	•	Leica DISTO™ transfer BLE Leica DISTO™ sketch €TIT ON Coogle play	Leica DISTO [™] sketch
Leica DISTO™ D810 touch Bluetooth® 4.0	178. 4.2%. 34.0%.	•	Leica DISTO™ transfer Keypad mode *) www.disto.com	•	•	Leica DISTO™ transfer BLE Leica DISTO™ sketch etrron Coogle play	Leica DISTO™ sketch Keypad Mode *) Available on the App Store

*) DISTOTM connects as a keyboard and sends data right to cursor position in any application or software



Prolog

This presentation should provide further advice on how to use the Leica DISTO[™] with Bluetooth® Smart. Also the corresponding Apps for Android are described in this document.



Leica DISTO[™] Bluetooth Smart

Bluetooth[®]

Getting started





General Bluetooth® Smart

- Bluetooth® Smart is compatible with Bluetooth® 4.0 or Bluetooth® Smart Ready devices
- Bluetooth® Smart has very low power consumption why it is by default switched on



Leica DISTO[™] D110 Bluetooth® Smart

- The Bluetooth[®] can be switched off and on at the Leica DISTO[™] D110
- The Leica DISTO[™] D110 only supports the connection to iOS or Android 4.3 Apps





Leica DISTO[™] D510 Bluetooth® Smart

- The Bluetooth[®] can be switched off in the Settings of the Leica DISTO[™] D510
- The Leica DISTO[™] D510 only supports the connection to iOS or Android 4.3 Apps





Press '=' to switch on or off



Leica DISTO[™] D810 touch Bluetooth® Smart

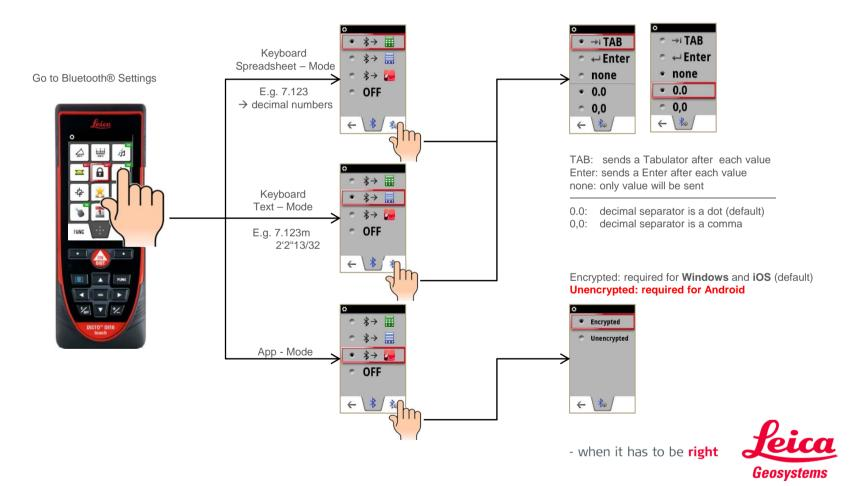
• The Bluetooth[®] can be switched off in the Settings of the Leica DISTO[™] D810 touch





Leica DISTO[™] D810 touch Bluetooth® Smart

• The Leica DISTO[™] D810 touch provides 3 different modes for use with Bluetooth®





Leica DISTO[™] sketch



Getting started



- when it has to be $\ensuremath{\textbf{right}}$



Leica DISTO[™] sketch for Android 4.3 or higher Start App

- When using with Leica DISTO[™] D810 touch we are recommending to use the App mode for Bluetooth[®]
- When using with Leica DISTO[™] D810 touch it is required to set the Leica DISTO[™] device Bluetooth[®] to unencrypted mode first. Otherwise the device will connect but it will not transfer measurement values!

This is not required for the Leica DISTO[™] D510 or D110.





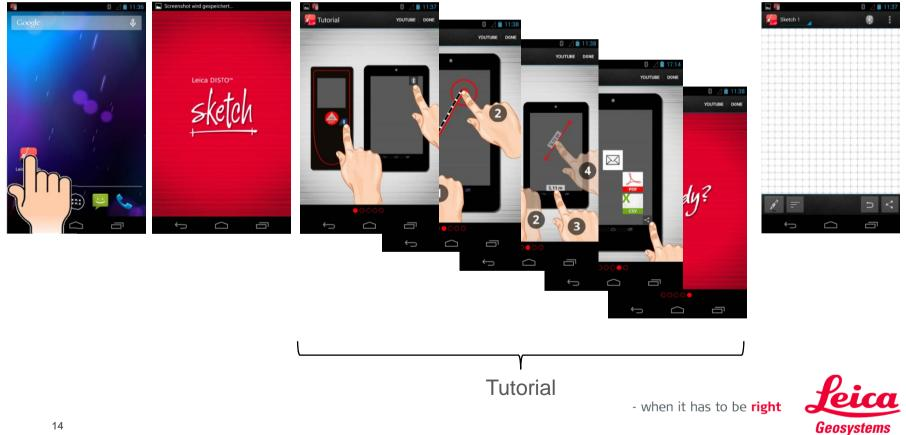


- when it has to be **right**

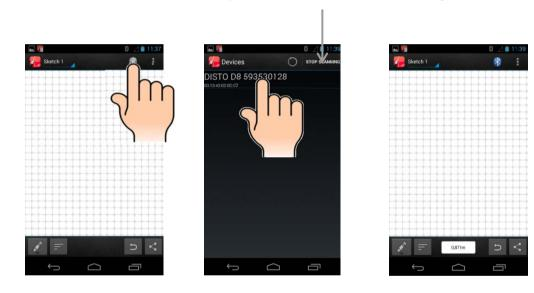


This App works with Leica DISTO™ D3a BT (D330i), D8, D110, D510 and D810 touch

Leica DISTO[™] sketch for Android 4.3 or higher **Start App**



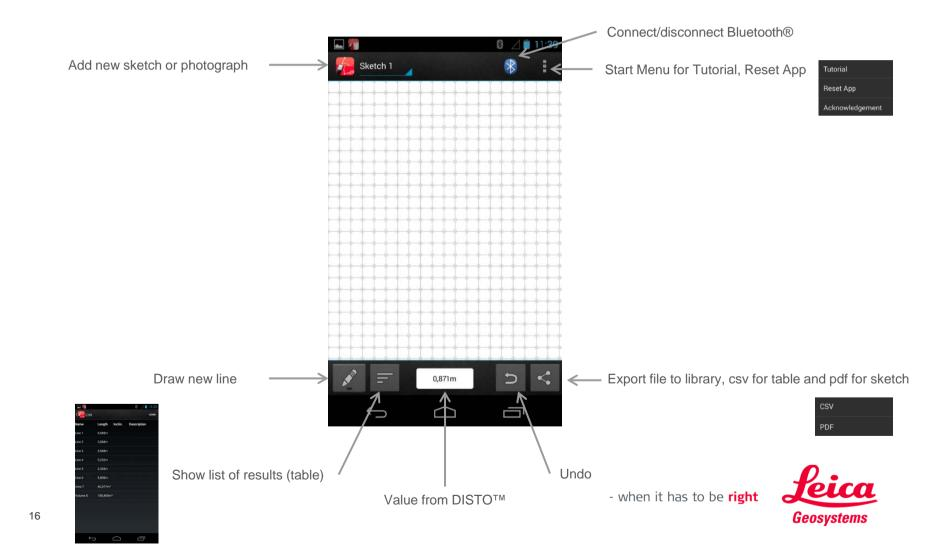
Leica DISTO[™] sketch for Android 4.3 or higher Start App – Connect Bluetooth®



Press if you want to start Scan for devices again




Leica DISTO[™] sketch for Android 4.3 or higher Sketch layout Overview



Leica DISTO[™] sketch for Android 4.3 or higher Create new sketch



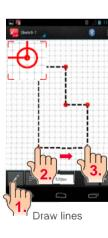




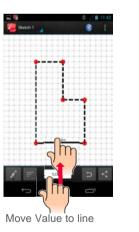
Enter new name if required















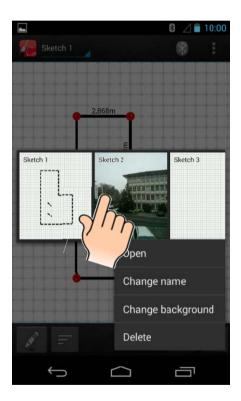


Transfer area, volume or a slope

- when it has to be **right Geosystems**





Leica DISTO[™] sketch for Android 4.3 or higher Changing sketch name or deleting sketch





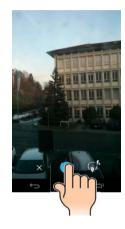
Leica DISTO[™] sketch for Android 4.3 or higher Create new sketch with photo

















Leica DISTO[™] sketch for Android 4.3 or higher Good to know

The Leica DISTO[™] device only sends the currently measured value. To send a result from the main line of the DISTO[™] press the "=,, key on the D810 touch or D510. For the D110 press the Bluetooth® key to send a result from the main line.



Press short to send the measurement value from the main line of the display (e.g. area)

- To send a value using a D3a BT or D8 with Bluetooth® 2.1 you need to press the **Bluetooth® key**
- If you like to transfer distance measurement values including the inclination you need to switch on the Level option in the Setting of your Leica DISTO[™] device.





Leica DISTO[™] D510 or D810 touch



Leica DISTO™ D8



Leica DISTO[™] transfer



Getting started





Leica DISTO[™] transfer for Android 4.3 or higher Start App

- When using with Leica DISTO[™] D810 touch we are recommending to use the App mode for Bluetooth[®]
- When using with Leica DISTO[™] D810 touch it is required to set the Leica DISTO[™] device Bluetooth[®] to unencrypted mode first. Otherwise the device will connect but it will not transfer measurement values!

This is not required for the Leica DISTO[™] D510 or D110.

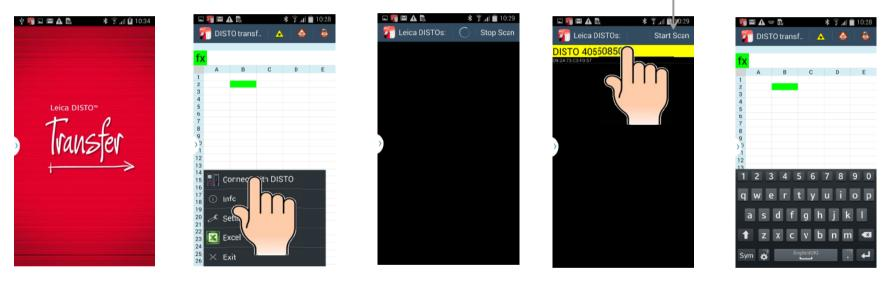




Please Note

This App works with Leica DISTO[™] D3a BT (D330i), D8, D110, D510 and D810 touch. A version of this App is available for older Android versions as well but this does not support Bluetooth® smart

Leica DISTO[™] transfer for Android 4.3 or higher Start App – Connect Bluetooth®

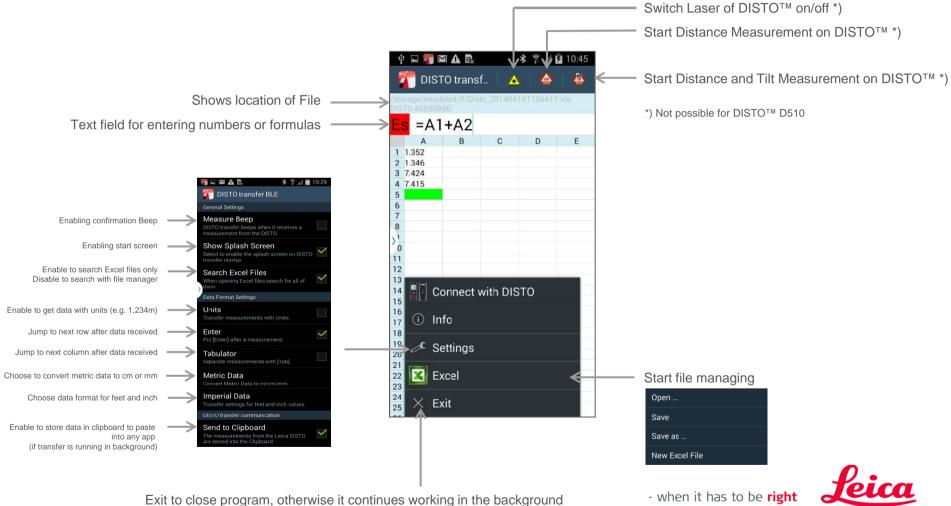


Press if you want to start Scan for devices again

Press Menu to get pop-up



Leica DISTO[™] transfer for Android 4.3 or higher Transfer layout Overview



Geosystems